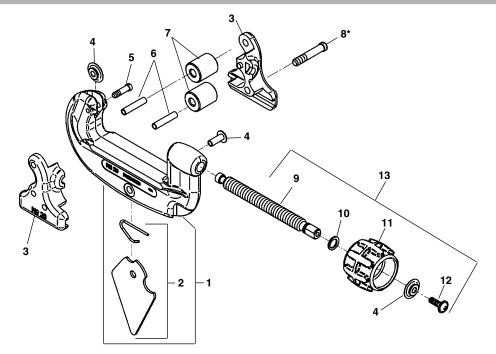
No. 10

Capacity: 1/8" through 1" O.D.

No. 15 Capacity: ³/₁₆" through 1¹/₈" O.D.

No. 20

Capacity: ⁵/⁸" through 2¹/⁸" O.D.



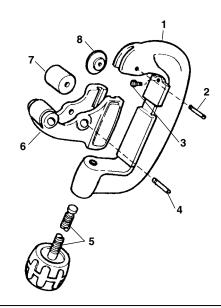
NOTE: Order parts by Catalog Number only. DO NOT order by Reference Number.

	10 ¹/₃"-1"	15 ³/16"-11/8"	20 ⁵/₅"-2¹/₅"
Description	Catalog <u>No.</u>	Catalog <u>No.</u>	Catalog <u>No.</u>
Frame Assembly	34605	34600	33575
Reamer Blade, Spring & Pin	34330	34335	34340
Roll Housing	33760	34610	33580
Cutter Wheel (Thin)	33160	33160	33160
Cutter Wheel (Heavy-Duty)	33165	33165	33165
Wheel Screw	34325	34325	34345
Roll Pin	34860	*	*
Roll	34830	34805	34825
Roll Housing Screw	34300	34615	34620
Feed Screw	11308	11323	11313
Retaining Ring	11298	11303	11303
Knob w/Screw	33177	33182	33182
Screw	61097	61097	61097
Feed Screw Assembly (Includes Ref. Nos. 9-12)	34540	34585	34585
	Frame Assembly Reamer Blade, Spring & Pin Roll Housing Cutter Wheel (Thin) Cutter Wheel (Heavy-Duty) Wheel Screw Roll Pin Roll Roll Housing Screw Feed Screw Retaining Ring Knob w/Screw Screw Feed Screw Assembly	1/a"-1"DescriptionCatalogFrame Assembly34605Reamer Blade, Spring & Pin34330Roll Housing33760Cutter Wheel (Thin)33165Cutter Wheel (Heavy-Duty)33165Wheel Screw34325Roll Pin34800Roll Housing Screw34300Feed Screw11308Retaining Ring11298Knob w/Screw33177Screw61097Feed Screw Assembly34540	1/s"-1" 3/se"-1'/s" Description No. No. Frame Assembly 34605 34600 Reamer Blade, Spring & Pin 34330 34335 Roll Housing 33760 34610 Cutter Wheel (Thin) 33165 33165 Cutter Wheel (Heavy-Duty) 33165 34325 Roll Pin 34800 * Roll Housing Screw 34300 34615 Feed Screw 11308 11323 Retaining Ring 11298 11303 Knob w/Screw 33177 33182 Screw 61097 61097 Feed Screw Assembly 34540 34585

*Three Roll Housing Screws (Ref. No. 8) used in place of Roll Pins.

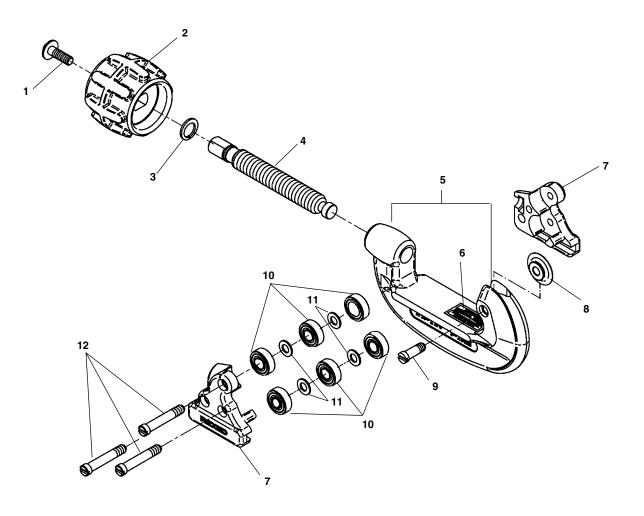
No. 30 Capacity: 1" through 3" O.D.

Ref. <u>No.</u>	Catalog <u>No.</u>	Description
1	33375	Frame Assembly
2	34360	Wheel Screw
3	34420	Stop Screw
4	33932	Roll Pin
5	34365	Screw Handle
6	33520	Roll Housing
7	34370	Roll
8	33170	Cutter Wheel (Thin)
	33175	Cutter Wheel (Heavy-Duty)



15-SI

No. 15-SI



NOTE: Order parts by Catalog Number only. DO NOT order by Reference Number.

Ref. No.	Catalog <u>No.</u>	Description
_	97212	15-SI Tubing Cutter
1	34750	Screw 10 - 32 x 3/8"
2	33182	Knob
3	11303	Retaining Ring
4	11323	Feedscrew
5	97797	Frame
6	97817	Decal
7	97977	Roll Housing Assembly
8	96397	E-1525 Cutter Wheel
9	34325	Cutter Wheel Screw
10	97802	Roller Bearing (6)
11	97807	Spacer Washer (4)
12	34615	Roll Housing Screw (3)